



Think Small. Live Big.

Trek for 2001 has a whole new look, inside and out. New exterior styling complements the designer interior featuring hand finished hardwoods and custom fabrics. So many features are packed into Trek that it is easy to forget its thrifty size.

Trek lives up to its reputation as the "Smart coach with a big attitude" by offering a wide array of amenities usually only found in larger coaches. Trek's exclusive "ElectroMajicTM" overhead bed eliminates the need, and the length, of a longer coach. This innovative feature allows use of the bed at night and it "disappears" into the ceiling when not in use.

Comfortable barrel chairs and designer sofa make the living area especially inviting. Choose from four distinctive new decor interiors: Zambezi (Smoke), Ume (Green), Benin (Rust), and Togo (Blue). Pilot and co-pilot seats feature color coordinated fabrics and the new dash simplifies the driving effort.

Your year around comfort is assured with a 40,000 BTU LP furnace and 13,500 BTU ducted roof air conditioner. Trek's small size has another advantage: it will keep you cozy or cool regardless of the weather conditions outside.

Fun to drive and easy to own, Trek gives you full size class A living in a truly manueverable length coach.











A ceiling by day - a bed by night

With the simple push of a button, your queen-size bed appears, as if by magic, lowering automatically from the ceiling. In the upper photo, notice that the bed fits perfectly in the ceiling, unnoticed, out of the way until it's ready to use.

At bedtime, the push of a button lowers the exclusive ElectroMajicTM overhead bed to a convenient height, ready for a comfortable nights sleep or a quick afternoon catnap. Its full cab width means plenty of foot room for stretching out.

The advantage: You get the livable space of a much longer coach without the space necessary for a full bedroom. Abundant wardrobe closet space and extra drawers in the bath give plenty of space for life's necessities.

Thinking "small" can also include living "big," that's why Trek is known as the "smart" coach.

A full-size chef's kitchen for your cooking and dining pleasure

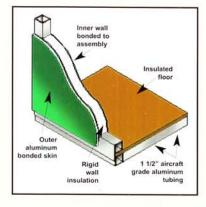
Beautiful and durable solid surface GenoveseTM countertops with a double molded sink accent the hand finished hardwood cabinets in Trek's galley and dining area. Beautiful raised panel Alder cabinetry with Golden Cherry finish add a distinctive touch and the many drawers will store all of your kitchen necessities with ease.

The hardwood floor adds warmth and durability to the chef's area and bright residential "cool white" lighting illuminates the dining and living area.



Coordinating hardwoods and fabrics make Trek's dinette a perfect complement to the coach's decor. An Atwood eurostyle 3-burner cooktop is standard, as is the microconvection oven.





Single Piece Aluminum Skin

Safari is famous for its aircraft-grade aluminum construction techniques, and the outer skin of each coach is the frosting on the cake, so to speak. This single piece aluminum skin is utilized in a state-of-the-art bonding process that makes leaks virtually impossible. Plus, the lasting durability of aluminum and the beauty of a high gloss automotive grade paint finish will bring years of beauty and trouble-free maintenance.





Designer Package adds luxury features.



Upgrade your Trek interior by choosing the Designer Package. Included in this special grouping are FountainheadTM countertops, UltraLeatherTM 6-way power cab seats, a special inlaid carpet design, and day/night pleated shades. It's the perfect way to give your coach a personal feeling with special luxury touches.







Many new features upgrade the 2001 Trek

Sporty styling will get admiring stares and "can I see it?" requests from other RVers. This styling is enhanced by a backup camera that has improved night vision for after-dark parking. The dash has overhead defroster blowers and a privacy drape that is soft pleated fabric.

Be entertained with an on-board Sony® AM/FM radio with

CD or a 20" color Konka® TV. A Sony® 10-disc CD player or a Sony® 4-head VCR are optional. Keep your beverages handy with cup holders that are convenient to pilot and co-pilot chairs.

Trek is available in three floorplans with lengths of 24 and 28 feet.

Trek 2001 Specifications

Chassis -

Workhorse P-32TM Front Engine

Engine -

6.5L GM Diesel or

454 CID Vortec Gasoline

Horsepower -

Diesel- 190 HP @ 3400 RPM

Vortec Gasoline 290 HP @ 4000 RPM

Torque-

Diesel - 385 ft-lbs @1700 RPM

Vortec Gasoline - 410 ft-lbs @3200 RPM

Transmission- GM Hydra-Matic 4L80E™ with 4-Speed Overdrive

Tires- 225/70R - 19.51 (F)

Holding Tanks- 40 gallon - Black, 40 gallon - Gray



Cargo areas are made of easy-tomaintain fiberglass.



Big coach luxuries like a water manifold system are found on Trek.

2001 Trek Decor selections



All specifications are subject to change without notice or obligation. Natural variations in shade, grain and pattern are characteristic of real hardwood and serve to enhance the beauty of the cabinetry. Fabric samples are for representation purposes only. Variations due to printing methods will cause some colors and patterns to change in appearance. Request to see actual fabric samples prior to placing an order.


See separate specifications sheet for floor plans, standard and optional equipment listings.



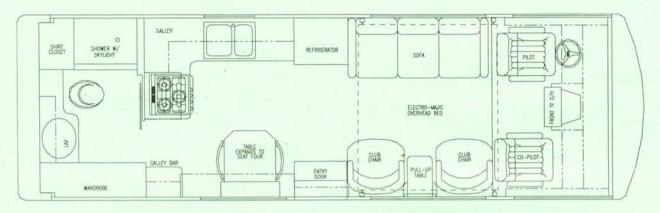
Safari Motor Coaches, Inc.

Mailing Address: P. O. Box 5639 · Bend, OR 97708 Street Address: 30725 Diamond Hill Road · Harrisburg, OR 97446

> 800-458-8735 www.safarimotorcoaches.com

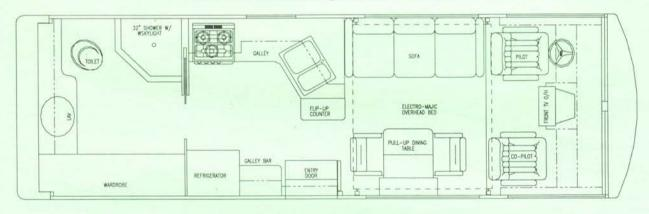


2001 TREK Floorplans



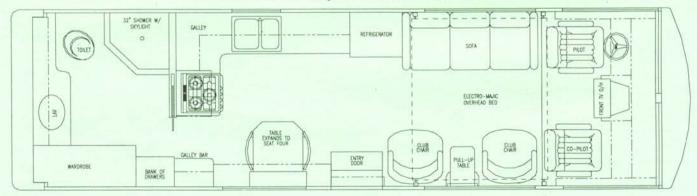
2430 Side Entry - Rear Bath

Patented Electro-Majic Overhead Bed



2480 Side Entry - Rear Bath

Patented Electro-Majic Overhead Bed



2830 Side Entry – Rear Bath

Patented Electro-Majic Overhead Bed

Safari Motor Coaches • 30725 Diamond Hill Rd. • Harrisburg, Oregon 97446 Mailing Address • P.O. Box 5639 • Bend, Oregon 97708



2001 Specification Guide

7		

Chassis	Workhorse P-32™ Front Engine				
Engine	6.5L GM Diesel or 454 CID Vortec Gasoline				
Horsepower	Diesel - 190 HP @ 3400 RPM - 385 ft-lbs. @ 1700 RPM				
Torque	Vortec Gasoline - 290 HP @ 4000 RPM - 410 ft-lbs. @ 3200 RPM				
Tires	225/70R - 19.5 (F)				
Transmission	GM Hydra-Matic 4L80E™				
Wheelbase	158.5"	178"			
Height	Exterior 11'1" Interior 6'6"	Exterior 11'1" Interior 6'6"			
Exterior Length	26' 10"	29' 3"			
(Bumper to Bumper)					
GVWR	14,800 lbs	16,500 lbs			
GCWR	19,000 lbs	21,000 lbs			
Basement Cargo Area	40 cu. ft.	46 cu. ft.			
Floorplans Available	2430, 2480	2830			
Fresh Water	80 gallons				
Fuel	60 gallons				
Holding Tanks	40 gallon - Black, 40 gallon - Gray				
LP Gas Tank	35 gallons				
Air Conditioner	DuoTherm™ 13,500 BTU Ducted Roof Air				
Furnace	40,000 BTU LPG Suburban® Furnace				
Hot Water Heater	6 Gallon LPG Suburban® Hot Water Heater				

Chassis

5.000 lb. Hitch Receiver Basement Storage Enclosed Holding Tanks Four Wheel Anti-Lock Disc Brakes Stainless Steel Wheel Liners Wide Track Chassis (2830 only)

Power Systems

(2) 12 Volt Deep Cycle House Batteries 3.6 KW LPG Onan Microlite™ Generator (w/ P32 Diesel Chassis) 4.0 KW Gasoline Onan Microlite™ Generator (w/ P32 Vortec Chassis) Coach Monitor Panel Freedom 10™ 1000 Watt Inverter w/50 Amp Charger Solar Charging System (20 Watt Panel)

Driving Comforts

2-Speed Overhead Defrost Blowers Automatic Transmission Back-up Camera w/Enhanced Night Vision Cruise Control Dash Air Conditioning and Heat Heated, Remote-Control Side View Mirrors w/ Turn Signals Scissors Style Sun Visors

Entertainment

20" Konka® Color Television in Living Cable TV and Phone Hookup Sony® AM/FM Dash Radio w/CD Player Winegard™ TV Antenna and Booster

Galley Features

8 Cu. Ft. Dometic® Refrigerator 120 Volt Fluorescent Lighting Atwood® Euro-style 3-Burner LPG Range Expandable Dinette Fantastic FanTM Sharp® Carousel Micro-Convection Oven Genovese™ Solid Surface Countertops w/Integrated Sinks Power Range Hood

Interior Features

Fabric Soft Pleated Full Privacy Drape Fantastic Fan M Exhaust Vent in Bath Halogen Map/Reading Lights Large Shower with Skylight Micro Mini-Blinds Throughout Patented ElectroMajic™ Overhead Bed w/Sleep Sac

Plush Carpet Throughout Raised Panel Tight-knot Alder* Hardwood Cabinetry w/Golden Cherry Finish

Exterior Features

Single Pane Windows

1 Piece Fiberglass (Kemlite®) Roof Aircraft Grade Aluminum Framed Laminated Side Walls Electric Exterior Power Step Full Fiberglass Front & Rear Caps with Integrated Bumpers Full Polystyrene Block Insulation in Roof, Walls and Floors Plumbing Manifold w/Individual Valve Controls

Décor Groups

Benin - Rust Togo - Blue Ume - Green Zambezi - Smoke

Pathmaker Package

3-Point Hydraulic Leveling System Dual Air Horns Mounted on Firewall Double Pane Windows with GL-20 Solar Privacy Glass Carefree® Manual Patio Awning

Designer Package

6-way Power UltraLeather™ Cab Chairs Day/Night Pleated Shades in Living Room & Dinette

Fountainhead® Solid Surface Countertops in Galley & Bath

Inlaid Sculpted Carpet Design in Living Room

Options and Upgrades

Add CB Radio Add Digital Satellite Entertainment System Upgrade for Fabric Recliner (n/a 2480) Add Sony® 10-Disc CD Changer Upgrade to UltraLeather™ Recliner (n/a 2480) Add Sony® Stereo VCR

Upgrade to Raised Panel Tight-knot Natural Walnut* Cabinetry

Add Window Awning

Upgrade to Wood Plank Floor in Galley & Bath Add Mural on Rear of Coach

